



12 September 2019

### **IMPORTANT NOTICES & DISCLAIMER**

This document contains general information about the activities of MMA Offshore Limited (MMA) current at the date of this presentation. It is information in a summary form only and does not contain all the information necessary to fully evaluate any transaction or investment. It should be considered in conjunction with MMA's other periodic and continuous disclosure announcements to the Australian Securities Exchange available at www.asx.com.au.

MMA makes no representation or warranty (express or implied) as to the accuracy, reliability or completeness of this document. MMA and its directors, officers, employees, advisors, agents and associates will have no liability for any statements, opinions, information or matters (express or implied) arising out of, or contained in or derived from, or for any omissions from this document, except liability under statute that cannot be excluded.

Not a prospectus: This document is not a prospectus or a product disclosure statement under the Corporations Act 2001 (Cth) and has not been lodged with the Australian Securities & Investments Commission.

**Not investment advice:** The information provided in this document is not intended to be relied upon as advice to investors or potential investors and has been prepared without taking into account the recipient's investment objectives, financial circumstances or particular needs. Any investment decision should be made based solely upon appropriate due diligence. Recipients of this document are advised to consult their own professional advisers. An investment in any listed company, including MMA, is subject to significant risks of loss of income and capital.

**Future performance:** This document contains certain forward-looking statements. The words 'anticipate', 'believe', 'expect', 'project', 'forecast', 'estimate', 'likely', 'intend', 'should', 'could', 'may', 'target', 'plan' and other similar expressions are intended to identify forward-looking statements. Indications of, and guidance on, future earnings and financial position and performance are also forward-looking statements. Such forward-looking statements are not guarantees of future performance and involve known and unknown risks, uncertainties and other factors, many of which are beyond the control of MMA, and its officers, employees, agents and associates, that may cause actual results to differ materially from those expressed or implied in such statements. Actual results, performance or outcomes may differ materially from any projections and forward-looking statements and the assumptions on which those assumptions are based. You should not place undue reliance on forward-looking statements and neither MMA nor any of its directors, officers, employees, advisors, agents or associates assumes any obligation to update such information.

**Risks:** An investment in MMA securities is subject to investment and other known and unknown risks, some of which are beyond the control of MMA and MMA's directors, officers, employees, advisors, agents or associates. MMA does not guarantee any particular rate of return or the performance of MMA nor does it guarantee the repayment of capital from MMA or any particular tax treatment.



# **COMPANY OVERVIEW**

Established in 1989 and listed on the Australian Stock Exchange, MMA is one of the largest marine services providers in the Asia Pacific region.



Corporate Profile <sup>1</sup>	
ASX Code	MRM
Shares on Issue	858m
Market Cap	A\$170m
Net Debt	A\$200m
Enterprise Value	A\$370m
AUD: USD	0.68

**Operating Areas South East Asia** Singapore MMA Office MMA Onshore Facility Fremantle (HQ) **Vessel Fleet** 12 **AHTS PSV** MPSV / IMR AHT 6 yrs average age 8.5 yrs average age 4 yrs average age 9yrs average age





## **FY2019 HIGHLIGHTS**



Broad consensus that the OSV market is in the early stages of a recovery

50%

Increase in EBITDA

**72**%

Utilisation increasing with higher weighting to larger vessels



Rates increasing in the more specialised vessel segments



Strong safety performance, well above industry average



ROA and debt metrics improving and remain our key priority




Neptune acquisition to deliver subsea expansion strategy



Executing our growth strategy to deliver improved returns for shareholders





## **FY2019 KEY METRICS**



















### **OPERATIONAL HIGHLIGHTS**

#### **IMPROVING UTILISATION**

- Utilisation up from 68% (core fleet) in FY18; higher for larger vesselsStarting to see some rate increases in the more specialised segments

#### LONG TERM CONTRACTS UNDERPINNING EARNINGS & STONG TRACK RECORD OF SECURING NEW CONTRACTS

47%

FY20 revenue under firm contract

- 9 vessels on long term contracts with clients such as INPEX, Woodside, ConocoPhillips, BHP Billiton and Santos
- Secured key contracts with Woodside, Subsea 7, ConocoPhillips, Santos, Brunei Shell Petroleum, Benthic, BG Shell and Esso during FY19

#### **EXPANDING OUR PRESENCE IN THE SUBSEA MARKET**



- MMA's subsea vessels supported a number of complex project scopes including well intervention, umbilical installation and IMR
- Long term contract for MMA Pinnacle with iTech/Subsea 7
- Acquisition of Neptune Marine Services to drive growth in subsea services

#### DEMONSTRATED CAPABILITY IN WALK TO WORK OPERATIONS



 Supported Walk to Work campaigns in South East Asia, Africa, India and Australia during the year including a first of its kind use of the technology for platform maintenance in Australia

#### **OUTLOOK**



- Positive on the overall offshore recovery and outlook for our key markets
- High quality, well maintained fleet well positioned to benefit from increased demand and higher rates as market conditions continue to improve
- Expect to see a continuing improvement in EBITDA during FY2020





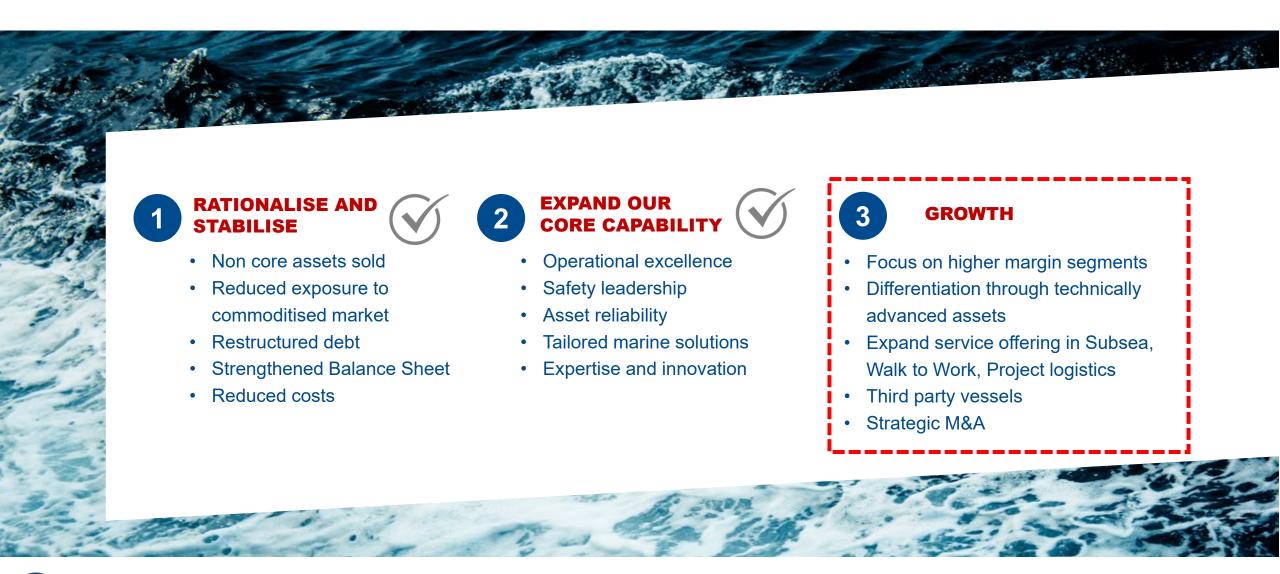
## STRONG PIPELINE OF MAJOR PROJECTS

Overall increase in project activity to drive global fleet utilisation





## REPOSITIONED FOR GROWTH





### **GROWTH STRATEGY**

### Our growth strategy is focused on delivering increased returns for our shareholders

# OPERATIONAL EXCELLENCE

- High quality, well maintained fleet
- Superior safety performance
- Robust environmental management
- Commitment to total compliance
- Quality service delivery
- Strong commercial management
- Cost discipline

### OPERATIONAL LEVERAGE

- Drive Return on Assets through:
  - Releasing the operating leverage of the asset base as the market recovers
  - Utilising operating skills and systems to extract value through the deployment of third party assets
  - Building on strong client network and relationships

# EXPANDING OUR SERVICE OFFERING

- Drive the OSV fleet further into service focused contracts such as:
  - Safe offshore personnel transfer via motion compensated gangway technology (Walk to Work)
  - Cost efficient rig movements
  - Innovative vessel modifications and contracting arrangements to deliver true cost efficiency to clients
- MMA Global Projects use our skills, inhouse systems and project management experience to deliver broader marine logistics services to large scale projects using owned and third party assets
- Subsea Services (Neptune acquisition) increasing MMA fleet utilisation whilst building a stronger growth platform for the subsea services business

# BALANCE SHEET MANAGEMENT

- Pro-active Balance Sheet management
- Focus on continuing to improve key debt metrics



## **OPERATIONAL EXCELLENCE**



#### STRONG SAFETY LEADERSHIP AND CULTURE

- Target 365 embedded in all aspects of the organisation
- MMA TRCF of 0.53 vs IMCA average of 1.7



#### **HIGH LEVEL OF COMPLIANCE**

- Corporate: ASIC, ISM, Flag State
- Client: ISO, OVMSA, OVID, IMCA



#### **SUPERIOR SERVICE DELIVERY**

- Efficient and cost effective services
- Strong asset reliability
- Innovative and service orientated approach



#### **COMMERCIAL MANAGEMENT**

Improving margins, ROA and cost efficiency




#### **INDUSTRY LEADERSHIP**

Active leader in industry forums



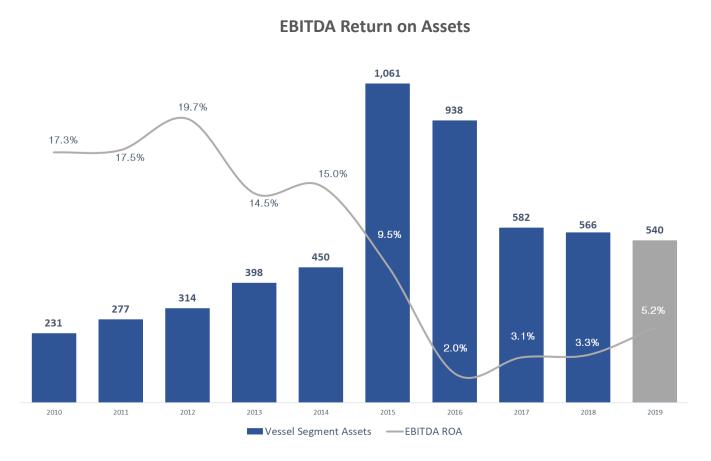






### **OPERATIONAL LEVERAGE**

Increasing ROA is MMA's primary focus which will also improve the Company's debt metrics



#### Notes

### **Core Business Improvement**









### **Expanded Service Offering**









<sup>&</sup>lt;sup>1</sup> EBITDA figures are Vessel Segment EBITDA less unallocated corporate overhead adjusting for major one-off projects in 2014 and 2015

<sup>&</sup>lt;sup>2</sup> FY14 asset base and EBITDA is based on pre Jaya acquisition numbers (Jaya transaction completed on 4 June 2014)

<sup>&</sup>lt;sup>3</sup> All figures are in AUD

### **EXPANDING OUR SERVICE OFFERING**

Core OSV business with expanded service offering in Subsea and Project Logistics





- Fleet of 30+ specialised offshore support vessels
- Offtake Support, Supply Operations, Drilling Support, Construction Support, Seismic & Survey Support, Anchor Handling and Towing, Accommodation and Walk to Work Services
- Delivery of complex marine projects





- MMA currently services the subsea market predominantly as a vessel provider
- Neptune acquisition will enable MMA to provide additional services to existing and new clients (FY19 Revenue A\$84m)
- Current Neptune service offering improved with access to MMA vessels





- Project management of large marine spreads and complex marine logistics
- New entity "MMA Global Projects" established to service EPC contractors in developing energy hubs globally



### **SUBSEA EXPANSION**

Neptune acquisition expected to deliver a number of strategic benefits

- 1 IMPROVED SERVICE OFFERING
- 2 INCREASED ASSET UTILISATION
- 3 ENHANCED RETURN ON ASSETS
- 4 REVENUE SYNERGIES
- 5 COST SYNERGIES
- 6 MARKET TIMING







### **BALANCE SHEET MANAGEMENT**

MMA remains focused on improving our key debt metric (Net Debt / EBITDA)

#### MMA Target Net Debt / EBITDA



#### **Valuation of Assets**

- a\$10.4m non-cash impairment for FY19.
- Represents approx 2% of fleet book value
- Valuation based on independent market valuation less cost of disposal
- Valuations remain volatile in the short term.
  - 2H18: +A\$8.4m; 1H19: -A\$13.1m; 2H19 +A\$2.7m
- Fleet rationalisation already completed

- 1 Gross Debt A\$271m (US\$120m; A\$100m)
- 2 Term expiry 30 Sep 2021
- 3 Amortisation holiday until Jun 2020<sup>1</sup>
- 4 Trading within covenants<sup>2</sup>
- **5** Weighted average interest rate 5.99%<sup>3</sup>
- 6 LVR (Net Debt / PPE) 42%



<sup>&</sup>lt;sup>1</sup> Amortisation payment of A\$5.0m due on 30 June 2020

<sup>&</sup>lt;sup>2</sup> Covenant testing resumed 30 Jun 19 based on earnings from 1 Jan 2019

<sup>&</sup>lt;sup>3</sup> Weighted spot interest rate at reporting date

## **INVESTMENT PROPOSITION**

MMA has a clear growth strategy and is well positioned to benefit from a recovery in market demand

# High quality earnings and cashflow

- Long term production support contracts underpin earnings and cash flow
- High specification and well maintained fleet positions the business well to secure higher rates and utilisation as demand increases

### **Significant operating leverage**

- Bottom of the cycle
- Long term fundamentals remain compelling with broad market consensus that recovery is underway
- Earnings significantly leveraged to utilisation and rate increases
- Growth in ROA through packaged services and third party charters
- Trading at discount to NTA with asset values at a low point in the cycle

# Strong operational track record

- Leading marine services company with strong operational centres in Australia and South East Asia
- Blue chip client base
- Strong services capability with proven track record in delivering complex projects
- Industry leading safety record
- Experienced leadership team with deep industry knowledge and clear strategy

### **Growth strategy**

- Maximise operating leverage as the market recovers
- Increase ROA through expansion of higher margin services offering:
  - Specialised offshore services
  - Subsea
  - Project Logistics
- Clear focus on strengthening Balance
   Sheet and improving debt metrics





corporate@mmaoffshore.com mmaoffshore.com